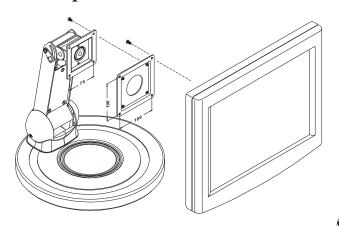
Operation & Assembly Instruction

PPC-174 STAND *Operating Skill

- *Fully assembled
- *Includes VESA standards: 75x75 mm and/or 100x100 mm hole pattern bracket.



Down: Tilt the panel and then pull it down

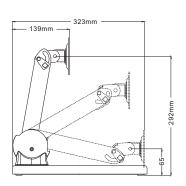


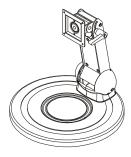


Up: Lift the panel up directly

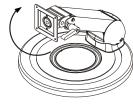
ITEM	A	В	(C)	D
PARTS				
QTY	1	1	4	4

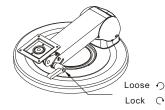
* Insert cable method : Take 2 slices of cover away shown as right





- * 1. Pull the arm down the table
 - 2. Lay the panel on the arm
 - 3. Use lock to stabilize the panel
 - 4. Release the nob for adjustable arm





*Features:

